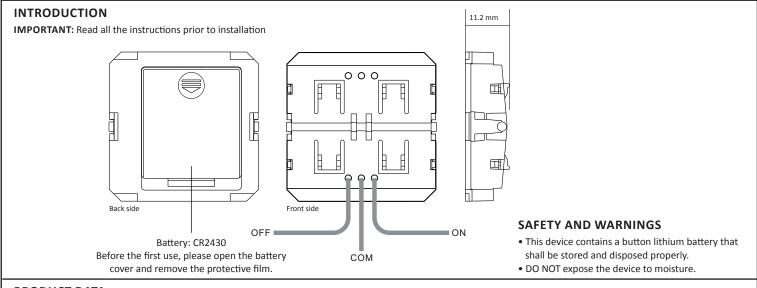




# **RADIM REMOTE 5 ZONES**

220-240VAC 50/60Hz IP20

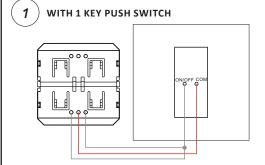


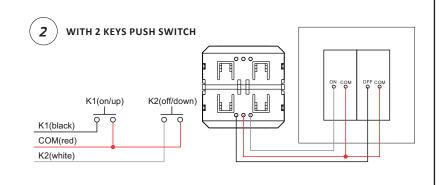
## **PRODUCT DATA**

Output	RF signal
Operation Frequency	868/869.5/434MHz
Power supply	3V(1xCR2430 battery)
Operating temperature	0-40°C
Relative humidity	8% to 80%
Size: (L x B x H)	40 x 40 x 11.2mm

- Convert the push switch to be a RF remote dimmer switch
- Control 1 zone
- Single colour controller
- Compatible with all universal series RF receivers
- 1 receiver can be paired by max 8 different remote controls.
- Protection class: IP20

#### **WIRING DIAGRAM**





#### **INSTALLATION**

### Pair RF Receiver with RF remote:

- 1. Click the "Learning" key button on receiver.
- 2. Click any button on the push switch.
- 3. The LED lights connected with the receiver will flicker once when successfully paired.

**Note:** one receiver can be paired with max 8 remote controls.

## Delete the pairing:

Hold down the "**Learning**" key button on the receiver for 4 seconds until the connected LED light on receiver flickers twice, indicating it is deleted.

# How to dim with push switch:

