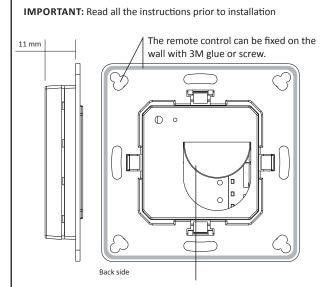
**INTRODUCTION** 

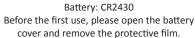


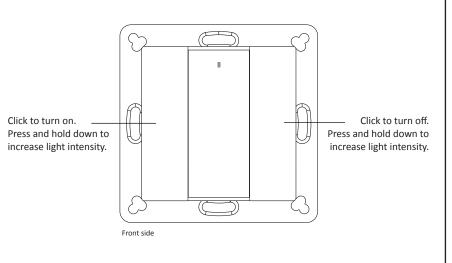


# RADIM RF 1CH WALLSWITCH

100-240V 50/60Hz 3V [1xCR2430 battery] IP20







#### **SAFETY AND WARNINGS**

- This device contains a button lithium battery that shall be stored and disposed properly.
- DO NOT expose the device to moisture.

## **PRODUCT DATA**

Output	RF signal
Operation Frequency	868/869.5/434MHz
Power supply	3V (1xCR2430 battery)
Operationg temperature	0-40°C
Relative humidity	8% to 80%
Measurements	71.2 x 71.2 x 13.6 mm

- Control 1 zone of RF receiver
- Single colour controller
- Compatible with all universal series RF receivers
- 1 receiver can be paired by max 8 different remote controls.
- Protection class: IP20

## **INSTALLATION**

#### Pair with RF Receiver:

- 1.Click "Learning" key on RF receiver.
- 2. Click ON or OFF button on RF remote.
- 3. The LED lights connected with the receiver will flicker once when successfully paired.

## Delete the pairing:

Hold down the "Learning" key button on the receiver for 4 seconds until the connected LED light on receiver flickers twice, indicating it is deleted.

The key part of this controller is a universal, extremely rotary standard switch element that can be integrated in numerous frames by different manufactures as below list:

BEKER	S1, B1, B3, B7 glass
GIRA	Standard 55, E2, Event, Esprit
JUNG	A500, Aplus
MERTEN	M-Smart, M-Arc, M-Plan

Unilamp Norden AS - Industriveien 11. 1481 Hagan - Norway

www.unilamp.no